Built-in Coffee Machine

Stainless Steel BCM8450UC





BCM8450UC Stainless Steel

The Bosch Built-In Coffee Machine is sleek in design and provides a luxurious coffee experience from the comfort of your home.

Features & Benefits	
Prepare Espresso, Cappuccino, Latte Macchiato & more in minutes	
Brew coffee from anywhere in your home with the Home Connect app.	F
Consistent brewing temperature for a better tasting coffee.	
Prepare your favorite cup of coffee with the simple touch of a button.	
MyFavorites stores up to 8 of your favorite coffee preferences.	
	[
Design Tip	Ę
The Bosch Built-in Coffee Machine and 30" Trim Kit	E

The Bosch Built-In Coffee		
Machine and 30" Trim Kit		
pair perfectly with a Bosch		
Warming or Storage Drawer		

30" Warming Drawer -HWD5051UC

30" Storage Drawei HSD5051UC

()

3
нотелл
CONNECT

General Properties	
Modes	Caffé Latte, Cappuccino, Coffee, Espresso, Espresso Macchiato, Latte Macchiato, Ristretto, Hot Water, Warm Milk, Steam Clean, Clean, Descaling
Settings	One or Two Cups, Adjustable Cup Sizes, Brewing Temperature, Coffee Strength, Grind Adjustment
Programming	Home Connect, Personalized Beverages, Remote Settings, Language, Light and Display Brightness, Water Hardness, Temperature, Time, Key Sounds, Demo, Child- proof Lock
Home Connect Features	Remote Start, Additional Beverage Options, Adjustable Settings, Remote Warnings, Reminders, CoffeeWorld, Playlist, Coffee Recipes, Remote Diagnosis, Tips and Trick Videos, Use and Care Manual, Shop Online
Sensor Alerts	Water Level, Bean Container, Drip Tray, Coffee Grounds
Design Elements	
Display	Large Color Touch Screen
Selection Dial	Stainless Steel Ring
Beverage Dispenser	Adjustable
Double Cup Settings	Yes
Display Brightness	Adjustable
Light Brightness	Adjustable
Flush Installation	Yes
Container Access	Front Door

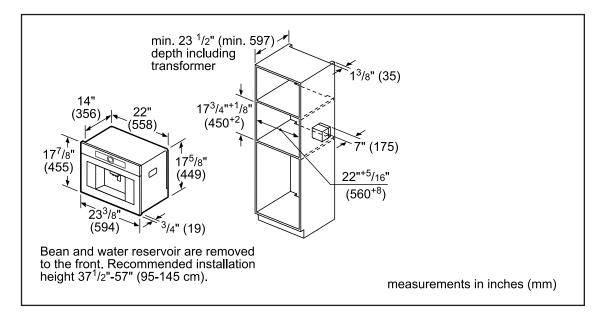
Capacity		
Capacity of Water Container	5/8 gal.	
Bean Container	1 lb.	
Stainless Steel Milk Container	17 oz.	
Powder Coffee	1 Scoop	
Technical Details		
Watts (W)	1,600 W	
Circuit Breaker (A)	15 A	
Current (A)	10 A	
Volts (V)	120V	
Frequency (Hz)	60 Hz	
Power cord length (in)	39"	
Plug type	120V - 3 prong	
Energy source	Electric	
Pump Pressure (bar)	275 psi (19 bar)	
Grinding System	Ceramic Disks	
Cleaning System	Automatic	
Milk Clean System	Steam	
Dimensions & Weight		
Overall appliance dimensions (HxWxD) (in) (not including transformer)	23 3/8" W x 17 7/8" H x 14" D	
Net weight (lbs)	43 lbs.*	
Transformer weight	27.5 lbs.	
Accessories - Included		
Stainless Steel Milk Container, Powder Coffee Scoop		
1 Water Hardness Tes	t Strip	
Accessories - Optiona	l	
30" SS Trim Kit	HEZCMT3050	
Stainless Steel Milk Container	11005967	
Bean Container	11015223	
Descaling Tablets	00573828	
Cleaning Tablets	00573829	
Water Filter	12008246	

Built-in Coffee Machine

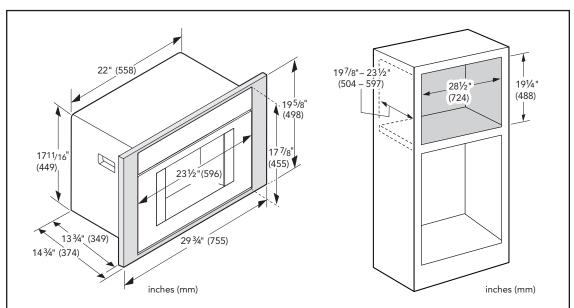
Stainless Steel BCM8450UC



Installation Details



Cutout Dimensions with Optional Trim Kit HEZCMT3050



Accessories: To purchase Bosch accessories, cleaners & parts please visit www.bosch-home.com/us/store or call 1-800-944-2904 (Mon to Fri 5 am to 6 pm PST, Sat 6 am to 3 pm PST). Notes: All height, width and depth dimensions are shown in inches. BSH reserves the absolute and unrestricted right to change product materials and specifications, at any time, without notice. Consult the product's installation instructions for final dimensional data and other details prior to making cutout. Warranties: Please see Use & Care manual or Bosch website for statement of limited warranty.

For more information on our entire line of products, go to www.bosch-home.com/us or call 1-800-944-2904

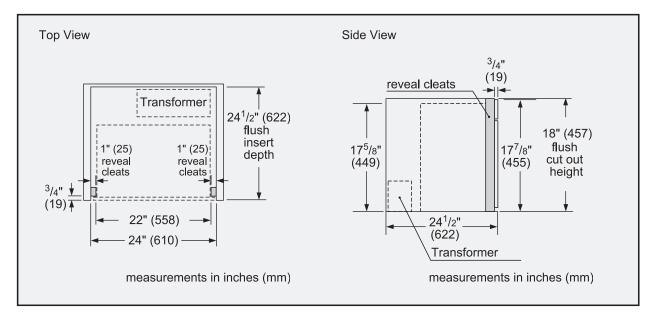
© BSH Home Appliances Corporation. All rights reserved. Bosch is a registered trademark of Robert Bosch GmbH.

Built-in Coffee Machine

Stainless Steel BCM8450UC



Flush Installation



Accessories: To purchase Bosch accessories, cleaners & parts please visit www.bosch-home.com/us/store or call 1-800-944-2904 (Mon to Fri 5 am to 6 pm PST, Sat 6 am to 3 pm PST). Notes: All height, width and depth dimensions are shown in inches. BSH reserves the absolute and unrestricted right to change product materials and specifications, at any time, without notice. Consult the product's installation instructions for final dimensional data and other details prior to making cutout. Warranties: Please see Use & Care manual or Bosch website for statement of limited warranty.

For more information on our entire line of products, go to www.bosch-home.com/us or call 1-800-944-2904

© BSH Home Appliances Corporation. All rights reserved. Bosch is a registered trademark of Robert Bosch GmbH.