Ursa 1.28 Round, Two-Piece, Standard Height, 12" Toilet Combination, Left-Hand Flush

Product Specifications

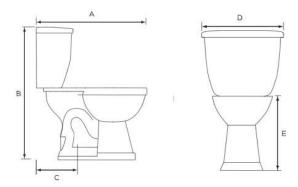


Features

- · Grade A Vitreous China
- Standard Height of 15-1/2"
- 2" Fully Glazed Trapway
- · Siphon Jet Action Flushing
- 1.28 GPF High Efficiency Toilet
- 12" Rough-In
- Tank Equipped with Fluidmaster[™] Trim
- Color Matched Tank Lever
- Available in White Only
- Mainline Toilet Seat Sold Separately

Certifications

- IAPMO cUPC
- ASME A112.19.2
- US EPA WaterSense
- 800g MaP Rating





To Submit	Bowl	Tank	Α	В	С	D	E	F	G	Н	1
	MLS10415	MLS10039	28"	29-3/4"	12"	17"	15-1/2"	1/2"	5-1/2"	16-1/2"	14-1/2"



All dimensions listed are nominal. Mainline® reserves the right to make product and material changes at any time without notice.

Ursa 1.28 Round, Two-Piece, Standard Height, 12" Toilet Combination, Right-Hand Flush



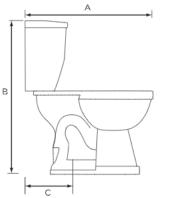
Product Specifications

Features

- · Grade A Vitreous China
- Standard Height of 15-1/2"
- 2" Fully Glazed Trapway
- · Siphon Jet Action Flushing
- 1.28 GPF High Efficiency Toilet
- 12" Rough-In
- Tank Equipped with Fluidmaster™ Trim
- Color Matched Tank Lever
- Available in White Only
- · Mainline Toilet Seat Sold Separately

Certifications

- IAPMO cUPC
- ASME A112.19.2
- US EPA WaterSense
- 800g MaP Rating







										C V ®) and
To Submit	Bowl	Tank	Α	В	С	D	E	F	G	Н	1
	MLS10415	MLS10417	28"	29-3/4"	12"	17"	15-1/2"	1/2"	5-1/2"	16-1/2"	14-1/2"



All dimensions listed are nominal. Mainline® reserves the right to make product and material changes at any time without notice.

Ursa 1.28 Round, Two-Piece, Standard Height, 10" Toilet Combination, Left-Hand Flush

Product Specifications

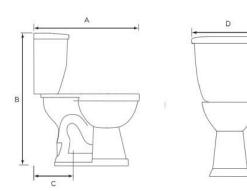


Features

- · Grade A Vitreous China
- Standard Height of 15-1/2"
- 2" Fully Glazed Trapway
- · Siphon Jet Action Flushing
- 1.28 GPF High Efficiency Toilet
- 10" Rough-In
- Tank Equipped with Fluidmaster[™] Trim
- Color Matched Tank Lever
- Available in White Only
- Mainline Toilet Seat Sold Separately

Certifications

- IAPMO cUPC
- ASME A112.19.2
- US EPA WaterSense
- 800g MaP Rating





To Submit	Bowl	Tank	Α	В	С	D	Ε	F	G	н	1
	MLS10415	MLS10429	26-3/8"	29-7/8"	10"	16-1/2"	15-1/2"	1/2"	5-1/2"	16-1/2"	14-1/2"



All dimensions listed are nominal. Mainline® reserves the right to make product and material changes at any time without notice.