Model 460XL



Spill Resistant Pressure Vacuum Breaker Assembly

Application

Ideal for use where Lead-Free* valves are required. Designed for installation on indoor and outdoor point of use applications to protect against backsiphonage of contaminated water into the water supply. During start-up and operation a separate diaphragm seals the air inlet from the water supply preventing spillage. The assembly is designed for use under constant pressure and provides protection where a potential health hazard exists.

Standards Compliance

- ASSE® Listed 1056
- IAPMO® Listed
- CSA® Certified
- Approved by the Foundation for Cross Connection Control and Hydraulic Research at the University of Southern California
- · Meets the requirements of NSF/ANSI 61*
- *(0.25% MAX. WEIGHTED AVERAGE LEAD CONTENT)

Materials

Polymers

Springs

Main valve body Elastomers Low Lead Cast Bronze ASTM B 584 Silicone (FDA Approved) Buna Nitrile Polypropylene (FDA Approved) Delrin[™] Stainless Steel, 300 Series

WILKINS 460XL SVB -CL-WUSSE C -CL-WUSSE C C

Dimensions & Weights (do not include pkg.)

MODEL SIZE		DIMENSIONS (approximate)							WEIGHT	
		A		В		С		WEIGHT		
in.	mm	in.	mm	in.	mm	in.	mm	lbs.	kg	
3/8	9	5 5/16	135	3 1/8	79	3 3/8	86	2.0	0.91	
1/2	15	5 11/16	144	3 3/8	86	3 3/4	95	2.1	0.95	
3/4	20	7 1/2	190	4 1/4	108	4 1/2	114	3.8	1.72	
1	25	7 15/16	200	5	127	5	127	5.0	2.27	

Zurn Industries, LLC | Wilkins 1747 Commerce Way, Paso Robles, CA U.S.A. 93446 Ph. 855-663-9876, Fax 805-238-5766 In Canada | Zurn Industries Limited 3544 Nashua Drive, Mississauga, Ontario L4V 1L2 Ph. 905-405-8272, Fax 905-405-1292 WWW.Zurn.com





Features

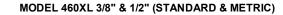
Sizes: 3/8", 1/2", 3/4", 1"

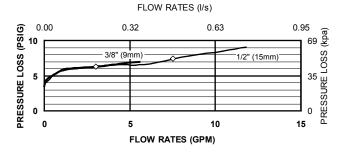
Maximum working water pressure	150 PSI
Maximum working water temperature	180°F
Hydrostatic test pressure	300 PSI
Threaded connections	ANSI B1.20.1

Replaceable thermoplastic modular cartridge Spill resistant feature for indoor use

Accessories

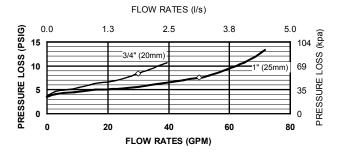
- □ Repair kit (complete)
- Repair kit (rubber only)
- □ Water hammer arrester (Model 1260XL)
- QT-SET Quick Test Fitting Set



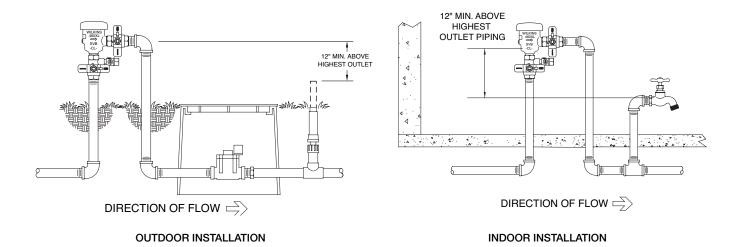


Typical Installation

Local codes shall govern installation requirements. Unless otherwise specified, the assembly shall be installed in accordance with the manufacturers' instructions and the latest version of the Uniform Plumbing Code. The critical level mark on the assembly shall be mounted at a minimum of 12" (305mm) above the highest downstream piping or outlet. Install with sufficient side clearance for testing and maintenance. The installation shall insure that no part of the assembly can be submerged. A spill-resistant pressure vacuum breaker cannot be installed where back-pressure could occur. MODEL 460XL 3/4" & 1" (STANDARD & METRIC)



Capacity thru Schedule 40 Pipe								
Pipe size	5 ft/sec	7.5 ft/sec	10ft/sec	15ft/sec				
1/8"	1	1	2	3				
1/4"	2	2	3	5				
3/8" 3		4	6	9				
1/2"	5	7	9	14				
3/4"	8	12	17	25				
1"	13	20	27	40				
1 1/4"	23	35	47	70				
1 1/2" 32		48	63	95				
2" 52		78	105	167				



Specifications

The Spill-Resistant Pressure Vacuum Breaker shall be certified to NSF/ANSI 61, shall be ASSE® 1056 Listed, and supplied with full port ball valves. The assembly shall utilize a low lead bronze (ASTM B 584) main body and an integrated modular check and float assembly made from thermoplastics. Springs shall be stainless steel. The valve shall incorporate a diaphragm to separate the air inlet from the potable water supply preventing spillage. The Spill-Resistant Pressure Vacuum Breaker shall be a ZURN Wilkins Model 460XL.

Zurn Industries, LLC | Wilkins 1747 Commerce Way, Paso Robles, CA U.S.A. 93446 Ph. 855-663-9876, Fax 805-238-5766 In Canada | Zurn Industries Limited 3544 Nashua Drive, Mississauga, Ontario L4V 1L2 Ph. 905-405-8272, Fax 905-405-1292